LIBRARY GARDIAN

AN EDUCATION STATION

SARAH BURNETTE, ROD FRANCO, & CRYSTAL JOHNSON

RICHLAND LIBRARY, ST. ANDREWS

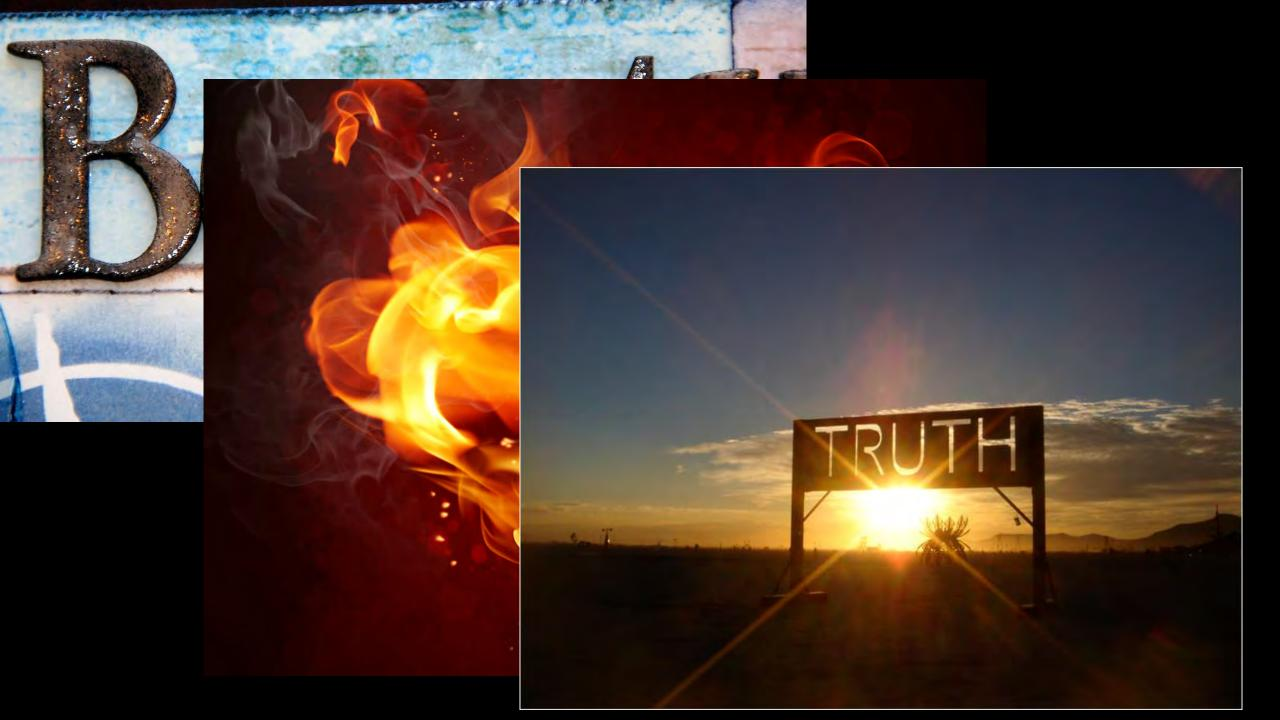


















The Chicken Finger Corridor







Aggravated Assault



Burglary from Motor Vehicle



Burglary -Residential



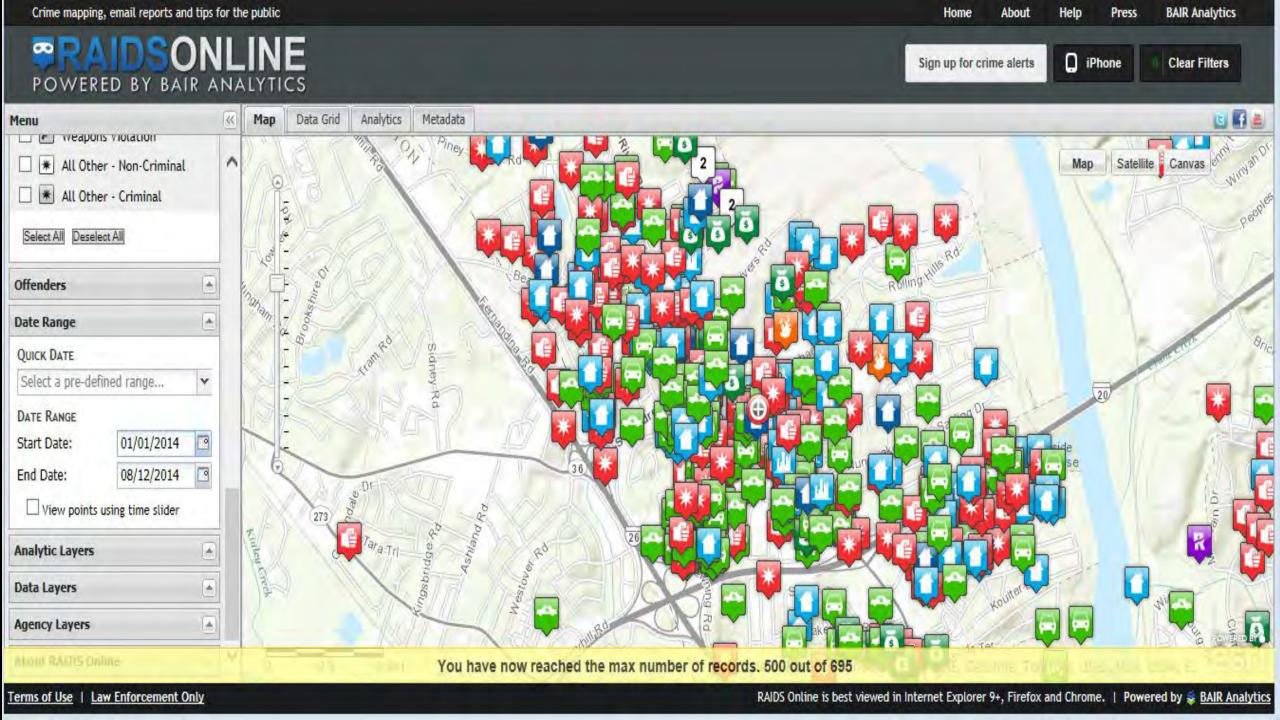
Assault - Other



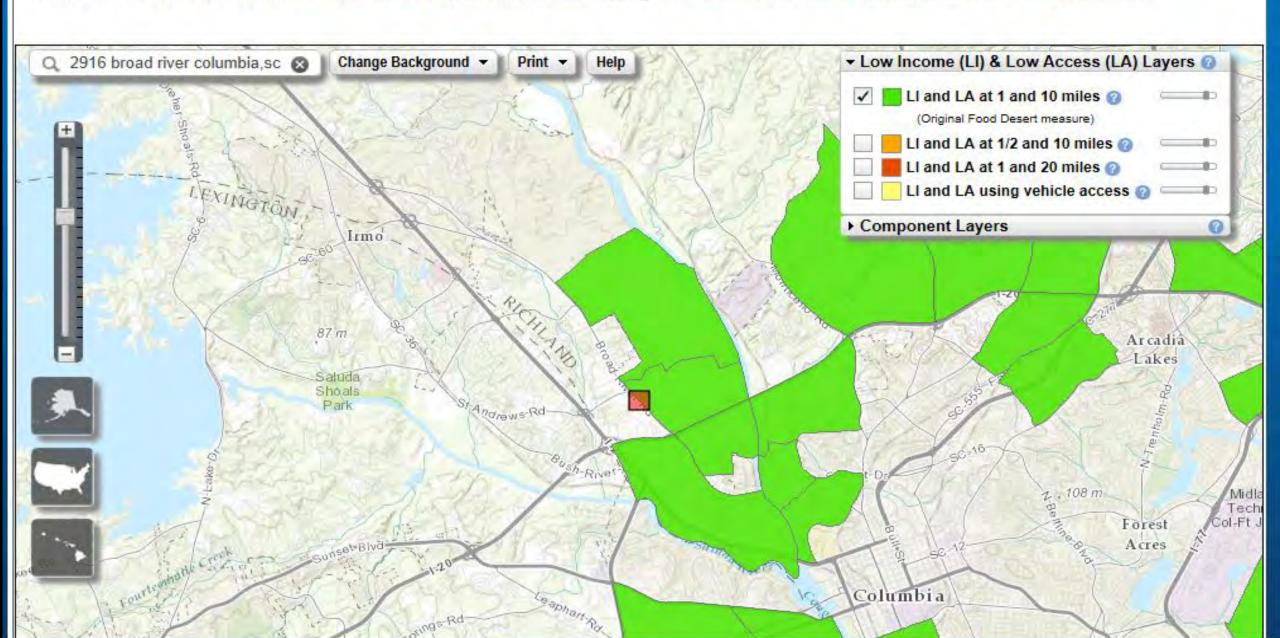
Sexual Assault



Motor Vehicle Theft





























RESEARCH & MAKE A PLAN











SOIL TESTING



 Available through Clemson Extension Services

- \$6.00 per sample
- Provides pH value, levels of phosphorus, potassium, calcium, magnesium, zinc, & manganese
- Fertilizer & lime recommendations



ORGHMC

Incorporate landscape design of existing environment



Improve & maximize soil health

Promote plant growth WITHOUT the use of synthetic pesticides & fertilizers.



ORGANIC

Pesticides



- Soaps
- Lime Sulfur
- Hydrogen Peroxide
- Liquid Dish Detergent

Fertilizers

- Organic Cow Manure
- Blood Meal
- Peat
- Wood Chips

COMPOST





*Soil conditioner, fertilizer, natural pesticide

COMPANION PLANTING



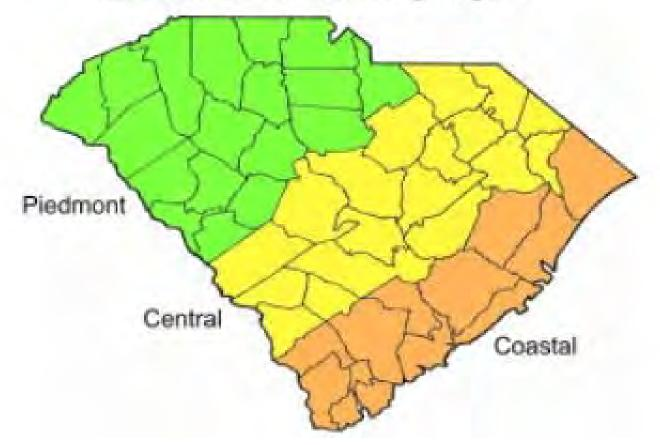


COMPANION PLANTING

Vegetable/Herb	Likes	Dislikes	
Anise	Coriander	Basil, rue	
Asparagus (P)	Tomato, parsley, basil		
Basil	Tomato, sweet peppers	Rue, anise	
Beans	Beets, carrots, cauliflower, celeriac, celery, corn, cucumber, marigolds, potatoes, strawberry, summer savory	Onion, garlic, gladiolus, fennel	
Beets	Onion, kohlrabi, bush beans, lettuce, cabbage family	Pole beans, mustards	
Borage	Strawberry, fruit trees		
Cabbage Family (broccoli, kale, cauliflower, collards, cabbages etc.)	Aromatic herbs, hyssop, thyme, wormwood, potatoes, celery dill chamomile	Strawberry, tomato, beans, mustards, pole beans	



South Carolina Gardening Regions



WHAT'S YOUR GARDENING REGION?

Piedmont

Union & York Counties

Central

Richland & Sumter Counties

Coastal

Jasper & Williamsburg Counties



Table 1. Planting Chart — Dates to Plant in South Carolina

	Piedmont		Central		Coastal	
Vegetable	Spring	Fall	Spring	Fall	Spring	Fall
Asparagus	Early Feb Late Mar. (crowns)	_	Late Jan Early March. (crowns)	_	Early Jan Late Feb. (crowns)	_
Beans, Snap	Apr. 15-30	Aug. 1-15	Apr. 1-15	Aug. 5-20	Mar. 15-30	Aug. 15-30
Beans, Pole	Apr. 15-30	July 15-25	Apr. 5-20	July 20-30	Mar. 20-30	Aug. 1-10
Beans, Half- runner	Apr. 15-30	Aug. 1-15	Apr. 1-15	Aug. 5-20	Mar. 15-30	Aug. 15-30
Beans, Lima	May 1-15	July 1-15	Apr. 5-20	July 20-30	Mar. 20-30	Aug. 1-10
Beans, Pole Lima	May 1-15	July 1-15	Apr. 5-30	July 15-20	Mar. 20- Apr. 15	July 20-30
Beans, Edible Soy	May 10- June 15	_	May 10- July 1	_	May 10- July 15	_

PLANTING CHART

www.clemson.edu/extension

PROTECT YOUR GARDEN



